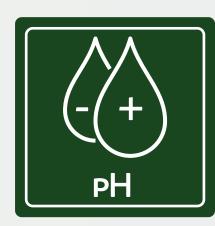
THE TESTS OF **WATER QUALITY**



Water exists in every ecosystem, as it is vital to life. All organisms rely on water for their survival, and in aquatic ecosystems, plants and animals have adapted to live in water with specific conditions. We can monitor these conditions to ensure the health of ecosystems so that they can continue to serve as habitat to wildlife and provide us with valued ecosystem services. Read about some of the common water quality indicators, why they are important, and how we measure them!

TYPES OF WATER QUALITY TESTS



WHAT DOES THE TEST **MEASURE?**

The pH water quality test measures the acidity and alkalinity of the water.

Sources of Pollution

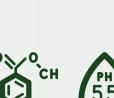


Acid rain, agricultural runoff Mining, wastewater discharge


EFFECT ON WATER QUALITY



Alters chemical



composition of water



MEASURE?

bodies of water that contain dissolved salt.

Saline waters are

SOURCES OF POLLUTION




Agriculture, **Erosion, Excessive pumping**

....

EFFECT ON WATER QUALITY



Makes ecosystem an unfit habitat for plants and animals



MEASURE?

The turbidity water quality test measures the clarity of a liquid.

SOURCES OF POLLUTION



Erosion

EFFECT ON WATER QUALITY



Water clarity



MEASURE?

Dissolved oxygen (DO) measures how much oxygen is dissolved in water.

Sources of Pollution



Clearing land, Destruction of riparian areas

....

EFFECT ON WATER QUALITY



Influences abilities for fish to survive

TEMPERATURE WHAT DOES THE TEST

MEASURE?

the biological activity in bodies of water.

Temperature influences

Sources of Pollution



Thermal pollution, **Deforestation impoundments**

EFFECT ON WATER QUALITY



Water density (ice), Dissolved oxygen, Habitat for species



WHAT DOES THE TEST **MEASURE?**

Nitrogen and phosphorus are

essential nutrients to plants and animals, but an overabundance can cause negative impacts to aquatic ecosystems.

SOURCES OF POLLUTION



Fertilizer runoff

....

EFFECT ON WATER QUALITY

Eutrophication

Agriculture,





Sources

- 1. https://www.usgs.gov/special-topic/water-science-school/science/ph-and-water
- 2. https://www.usgs.gov/special-topic/water-science-school/science/turbidity-and-water 3. https://www.usgs.gov/special-topic/water-science-school/science/temperature-and-water
- 4. https://www.usgs.gov/special-topic/water-science-school/science/saline-water-and-salinity 5. https://www.dpi.nsw.gov.au/agriculture/soils/salinity/general-information/measuring
- 6. https://www.usgs.gov/special-topic/water-science-school/science/dissolved-oxygen-and-water 7. https://archive.epa.gov/water/archive/web/html/vms57.html 8. https://www.usgs.gov/special-topic/water-science-school/science/nitrogen-and-water
- 9. https://archive.epa.gov/water/archive/web/html/vms57.html 10. https://www.usgs.gov/special-topic/water-science-school/science/phosphorus-and-water 11. https://archive.epa.gov/water/archive/web/html/vms56.html